

Ć

at

# 101

Collector's Edition


×

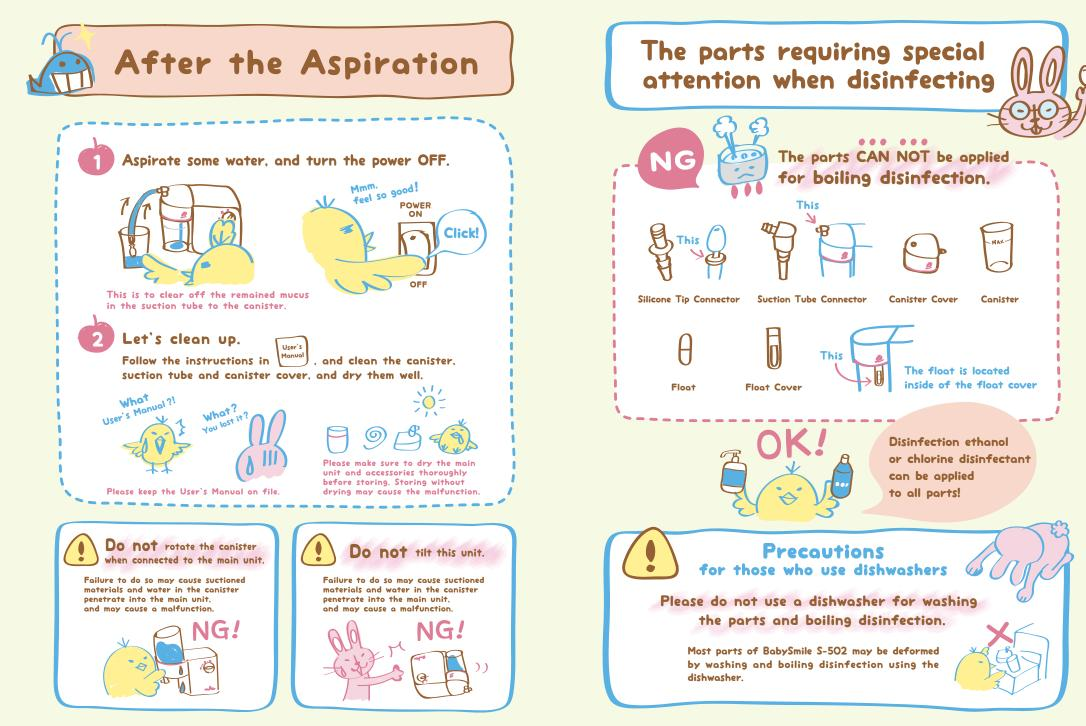
0

O

0









## Check1 V

### Can you hear the sound of pump that is working?

If you can not hear the working sound of pump at all, the cord of AC adapter maybe broken inside. Please replace the AC adapter if the LED on the AC adapter is not lit on.

The AC adapter needs to be purchased separately.

#### Check2



#### Is the float stuck on the upper side of the float cover?

If the float is stuck on the uppers side of the float cover. the float-shut off valve can be sealed by the float and the suction may be stopped. This tends to be occurred when parts are wet. Please assemble the aspirator after drying all parts thoroughly.

## Check3

Check4

Do you have all parts required for operating the unit?

Oh, Gee. Is this the rubber thing you are talking about?

it would be OK

o little

they were wet

X Ω

Please make sure if you have all parts required for operating the unit. Especially, conister O-Ring (2 pcs), suction tube connector O-Ring (2 pcs) and canister cover connector O-Ring (2 pcs) are not placed correctly, air leakage may occur and cause the suction to be interfered.

## Are all parts connected properly?

Please refer to the following instructions and conduct the air leakage testing to make sure air is not leaking.



all the way inside, wet the canister cover connector O-Ring with water and try again to attach to the main unit. The unit can be operated normally if the gap between the canister cover and the main unit is around 0.2 in.

2

#### How to Check the Suction Power

Turn the power ON.

Turn the regulator knob to set the suction power level "3" .

Keep running the unit as (2), and seal the intake hole of the suction tube connector with your ball of thumb.

Please be sure to confirm the conister cover

and the conister have been firmly attached

by turning the canister cover.

the conister is too loose.

We recommend purchasing

Attaching the Canister

can not be achieved.

If the conister O-Ring attached to

"Accessory Set for S-502 Canister" if you feel the canister O-Ring is too loose.

Insert the conister cover connector

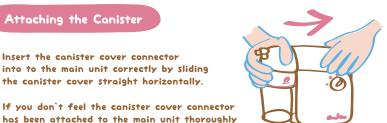
into to the main unit correctly by sliding

the conjster cover straight horizontally.

the best performance of suction

Keep suctioning for 10 seconds. feeling negative pressure on your ball of thumb, and if the red pattern of intake hole stays on the ball of your thumb like a circle clearly, the suction power is normal.

The clearness of red circle may vary by individual.



Squeak

Squeaks







8

# Handling precautions

for closing the lid of the canister,

## **Do not** rotate the conister when connected to the main unit.

Failure to do so may cause suctioned materials and water in the canister penetrate into the main unit, and may cause a malfunction.



Do not tilt this unit.

Failure to do so may cause suctioned materials and water in the canister penetrate into the main unit, and may cause a malfunction.





## Isn't it bod for the ears?

If only one of the nostrils is stuffed, there is no bad effect on the ears. However, if both nostrils are stuffed, long periods of suction will burden the ears. Rather, do short repetitions (3 to 5 sec.) for several times in each nostril. Suction out the mucus a little at a time and observe the infant's condition while suctioning. If the infant experiences pain or discomfort, stop immediately,



#### My child is still a suckling infant. Would it be dangerous to increase the suction power?



There is no clear optimized suction power for certain age since the infant's build, physical condition and mucus condition vary. Start with the lowest suction power, and, observing the infant's condition while suctioning, gradually adjust to higher suction power.

Long periods of suction will burden the ears. Rather, do short repetitions You kept for several times in each nostril. Please consult your physician before using BabySmile S-502.



suctioning it...





Is there any condition in which I should not aspirate the mucus?

Do not aspirate the mucus if there are wounds and inflammation on the mucosa inside the nostril. Also, do not use the unit after nosebleed.





Baby Health Care, Inc.

260 Newport Center Drive, STE204 Newport Beach, CA 92660 www.babyhealthcare.us